

# Going to Hospital.

Information for patients.



This version is based on original by NHS Grampian Learning Disability Service and NHS Lanarkshire Adult Learning Disability Service Acute Liaison Nurse Practitioner and Speech Therapy June 2008.

Thanks to Peterhead Learning Disability Forum and Willowbank Service Users for all their help in making this booklet.

## About Hospital.

You can get there by:



Bus.



Car.



Taxi.



Ambulance.



Or patient transport.

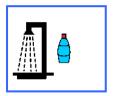


A carer or family member can help you to go to hospital.

# Things you must take to hospital:



Shampoo.



Shower gel.



Soap & Facecloth/sponge.



Toothbrush & toothpaste.



Shaving kit or electric razor.



Put all these things in a small bag.



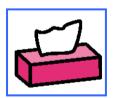
Nightdress or pyjamas.



Dressing gown and slippers.



Brush or comb.



Tissues.



Sanitary towels/tampons.

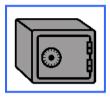


Medication.

## More things you can take into hospital:



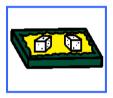
Money.



The nurse can lock away your valuable items in a safe place.



Books.



Games.



Puzzles.



Writing paper, envelopes and stamps.



You can take in your own CD player, MP3 or iPod to listen to music.



You must bring earphones.



Put all your things in a big bag.



Tell the nurse what you have in your bag.

Do NOT take these things to hospital:



A lot of money.



Jewellery.



Alcohol.



Smoking.

### What to do when you get to hospital:



If you need help, go to the reception desk.



If you need a wheelchair they are at the main door.

ard 49 Acute Medi	cal Assessment Uni	t
ard 50 Cardiothora	cic Unit	
lard El Cardiothors	cic High Dependen	w I Ini
	cic riigh bependen	,
Fifth floor	Wards 49, 50, 51.	
Fourth floor	Wards 46, 47, 48.	
Third floor	Wards 44,45E.N.T. Dept of Psychological Medicine Pre-Admission Assessment Clinic	
UCAN Care Centre		
Second floor	Wards 42, 43, 41 Department of Gynaecology Research Suite A	
First floor	Ward 39 Plastic Surgery & Burns Unit Wards 40, , EEG. / EM.G.	
	Chapel	
	Telephones	
	Dept. of Nutrition and Dieletics	
	Ward 30 Eye In Patient Ward and Day Case Unit	
Lower ground floor	Ward 38 Main Theatre Suite X-Ray Reception	
Royal Aberdeen Childree's Hospital	Staff Dining Room Domesic Office Intensive Therapy Unit Womans Day Clinic	
Basement	Accident Centre Ward Pharmacy Department Workshops Loading docks	•
Sub-basement	Physiotherapy Department Kitchen	*

The signs will help you to find the ward.



#### There are stairs to the wards.



There are lifts to the wards.



Ask for help.

## What to do when you get to your ward:



Go to the reception desk.



A nurse will ask you some questions.



A nurse will show you to your bed.



A nurse will check your:



Weight.



Height.



Temperature.



Pulse and blood pressure.



Urine.



A doctor will see you.

The doctor will speak to you.

It will **NOT** be your own doctor.



Carers and family can visit you at visiting times.



They can phone you.



Ask a nurse if you need help to:



Go to the toilet.



Use the phone.



Find the coffee shop.



Find the shops.



Find the chapel or prayer room.



Arrange to get religious support.

# About the hospital.



The hospital is: A large building.



A noisy building.



A busy building.



A hot building.



The hospital has different smells.

# People who work in the hospital.



Doctor.



Nurse.



Porters.



Doctors and nurses with different clothes.

## More people who work in the hospital.



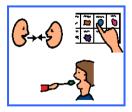
Cleaners.



Physiotherapists.



Occupational Therapists.



Speech and Language Therapists.



All these people will help you.



If you are worried tell someone.



If you are happy tell someone.

This publication is also available in large print and on computer disk.

Other formats and languages can be supplied on request.

Please call Equality and Diversity on 01224 551116 or 552245 or email grampian@nhs.net Ask for publication CGD 100153.

The Picture Communication Symbols © 1981-2010 by DynaVox Mayer-Johnson LLC. All Rights Reserved Worldwide. Used with Permission.

